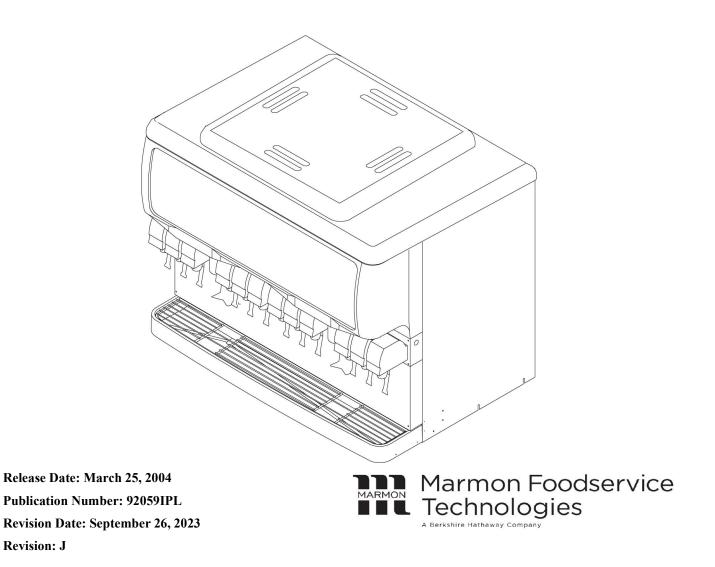
Cornelius

ILLUSTRATED PARTS LIST

ENDURO-300 BC



Visit the Cornelius web site at <u>www.cornelius.com</u> for all your Literature needs.

Notice:

The products, technical information, and instructions contained in this manual are subject to change without notice. These instructions are not intended to cover all details or variations of the equipment, nor to provide for every possible contingency in the installation, operation or maintenance of this equipment. This manual assumes that the person(s) working on the equipment have been trained and are skilled in working with electrical, plumbing, pneumatic, and mechanical equipment. It is assumed that appropriate safety precautions are taken and that all local safety and construction requirements are being met, in addition to the information contained in this manual. This Product is warranted only as provided in Cornelius' Commercial Warranty applicable to this Product and is subject to all of the restrictions and limitations contained in the Commercial Warranty. Cornelius will not be responsible for any repair, replacement or other service required by or loss or damage resulting from any of the following occurrences, including but not limited to, (1) other than normal and proper use and normal service conditions with respect to the Product, (2) improper voltage, (3) inadequate wiring, (4) abuse, (5) accident, (6) alteration, (7) misuse, (8) neglect, (9) unauthorized repair or the failure to utilize suitably qualified and trained persons to perform service and/or repair of the Product, (10) improper cleaning, (11) failure to follow installation, operating, cleaning or maintenance instructions, (12) use of "non-authorized" parts (i.e., parts that are not 100% compatible with the Product) which use voids the entire warranty, (13) Product parts in contact with water or the product dispensed which are adversely impacted by changes in liquid scale or chemical composition.

Correct Disposal of this Product



This marking indicates that this product should not be disposed with other household wastes throughout the EU. To prevent possible harm to the environment or human health from uncontrolled waste disposal, recycle it responsibly to promote the sustainable reuse of material resources. To return your used device, please use the return and collection systems or contact the retailer where the product was purchased. They can take this product for environmental safe recycling.

Contact Information

To inquire about current revisions of any documentation or assistance with any Cornelius product, contact:

www.marmonfoodservice.com www.cornelius.com 800-238-3600

Trademarks and Copyrights

This document contains proprietary information and it may not be reproduced in any way without permission from Marmon-FoodService Technologies Inc. This document contains the original instructions for the unit described.

MARMON FOODSERVICE TECHNOLOGIES INC 355 Kehoe Blvd Carol Stream, IL Tel: + 1 800-238-3600

Printed in U.S.



CABINET

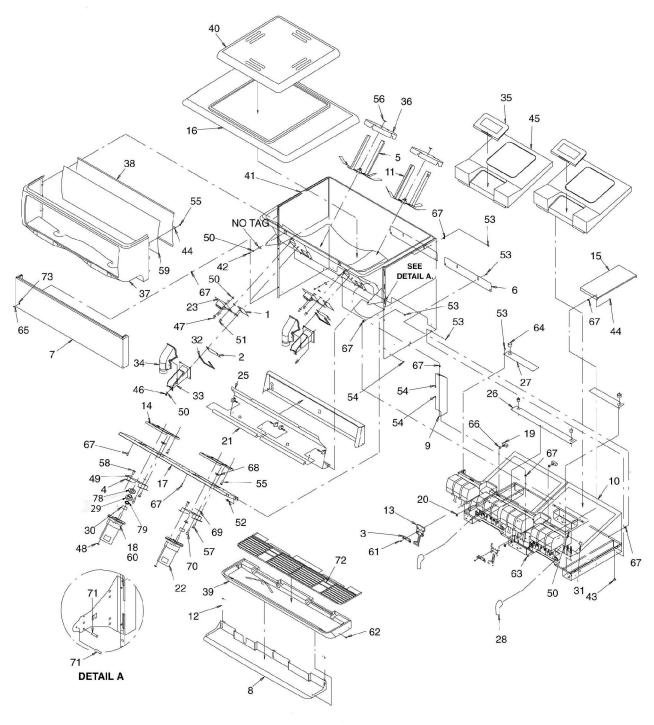


Figure 1.



Item No.	Part No.	Name	
1	21491	Slide, Gate	
2	22081R	Restrictor, Gate	
3	27107	Retainer, Lever, Ice Disenser	
4	**29303R	Plate, Moter Mount	
5	15213	Agitator Ass'y, Left	
6	29483	Cover, Rear	
	629080209 629080211	Panel Ass'y, Lower (For Drip Tray Cold Plate Models) Panel Ass'y, Lower (For Cold Plate "Z"	
7	620044541	without Drip Tray Models) Panel Ass'y, Lower (For Drip Tray Non-Cold Plate Models)	
	15601	Panel Ass'y, Lower Z (Without Drip Tray Non-Cold Plate Models)	
8	15196	Extension, Drip Tray	
9	29507	Bracket, Motor Support	
10	Contact Sales	Panel Cold Plate/Faucet Ass'y	
11	15214	Agitator, Right	
12	10145	Pin, Mounting Drip Tray	
	15500	Dispense Lever, Short (Cup Activated)	
13	15488	Dispense Lever, Long (Cup Activated)	
15	15502	Push Lever, Ice Dispense	
14	15218	Plate, Motor Mounting	
15	29667	Support, Product Lines	
16	53136	Lid, Lower	
17	29493	Bracket, Motor Mounting	
	30794	Agitator Motor Heater, 120V	
18	32826	Agitator Motor Heater, 220-240V	
19	30895	Switch, Dispense	
20	31007	Boot, Switch	
21	31622	Bulb, Florescent	
~~	**620307901	Agitator Motor, 120V	
22	**620307902	Agitator Motor, 220-240V	
	32954	Solenoid Ass'y, 120V	
23	33409	Solenoid Ass'y, 220-240V	
24	620304001	Electrical Box Ass'y, 220-240V (B & BCModels)	
25	620304201	Electrical Box Ass'y, 120V (B & BC Models)	
23	620303901	Electrical Box Ass'y, 120V (Ice Only)	
20	15811	Baffle, Center	
26	15011	Dame, Center	

Item No.	Part No.	Name	
28	53011	Elbow, Cold Plate Drain	
29	**620061993	Shaft Seal, Agitator Motor	
30	52876	Gasket, Motor Shaft	
31	***51908	Plug, 120 Volts Models Only	
32	51891	Gasket, Gate	
33	620500901	Ice Chute	
34	53168	Cover, Ice Chute	
35	53241	Access Cover (Cold Plate Models Only)	
36	53185	Disk, Agitator	
	52937	Merchandiser Black	
27	52952	Merchandiser, Gray	
37	620011504	Merchandiser, S.S.	
	620033201	Merchandiser, S.S. (For Medallion)	
38	52943	Lens, Inner	
	53230	Drip Tray, Insulated, Black	
39	53229	Drip Tray, Insulated, Gray	
	53135	Lid, Upper Dispenser, Black	
40	53137	Lid, Upper Dispenser, Gray	
22	53339	Hopper Cabinet Ass'y, Insulated (Cold Plate Models)	
	53342	Hopper Cabinet Ass'y, Insulated (Ice Only, B Models)	
42	71089	Shoulder Screw, No. 8-32	
43	52967	Plug	
44	52972	Clip, Flush, Nylon, White	
45	53236	Cover, Insulated (Cold Plate Models Only)	
46	70016	Hex Nut, No. 10-32, S.S.	
47	70017	Hex Nut, No. 10-32, S.S.	
48	**70018	Hex Nut, 1/4-20, Keps	
49	**70048	Washer, .255 I.D.	
50	70056	Washer, Flat, .219 I.D., No. 10, S.S.	
51	70067	Washer, Flat, .218 I.D.	
52	70076	Hex Nut, No. 8-32	
53	70171	Machine Screw, Phil Truss Hd., No. 8-32 By 3/8-In. Long	
54	70178	Machine Screw, Phil Truss Hd., No. 8-32 By 1/2-In. Long	
55	70204	Sheet Metal Screw, Phil Truss Hd., No. 8 By 1/2-In. Long	
56	41459	O–Ring	
57	70250	Machine Bolt, Phil Truss Hd, 1/4-20 By 1/2-In. Long	

58	**70260	Machine Bolt, Phil Rd Hd., 1/4-20 By1-
	, 0200	In. Long
59	Contact Sales	Graphics
60	70341	Spring, (Agitator Motor Heater)
61	620701601	Sheet Metal Screw, No. 10 By 1/2-
		In.Long
62	70478R	Clip, Push-on
63	70555	Machine Screw, Phil Truss Hd., No. 8-
	,	32 by 2 5/8-In. Long
64	70750	Hose Clamp, Screw
65	70555	Machine Screw, Phil Truss Hd., No. 8-
05		32 by 2 1/2-In. Long
66	70847	Spacer, Dispense Switch
67	70959	Nutsert, No. 8-32
68	70992	Receptacle, 1/4-Turn

69	**70993	Retainer, 1/4-Turn
70	**70994	Stud, Wing Hd, 1/4-Turn
71	70456	Pop Rivet
72	71038	Cup Rest
73	71010	Washer, No. 8, Captivating
*74	51288	Adapter, 1-In. Barb By 3/4-MPT (For Drip Tray Drain)
*75	50952	Adapter, 3/4-Soc By 3/4-FPT (For Drip Tray Drain)
*76	51774	Tube, Drip Tray Drain, 1-In. I.D.
*77	620702201	Brush, Cold Plate Cleaning
78	**620061994	Gasket
79	**620062925	Quad-ring

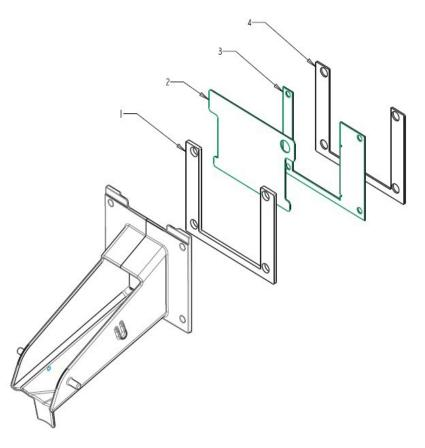
NOTE: * Not Shown

** Parts Included in Agitator motor kit

***For 220-240V Models, 51908 Plug Replaced by 620303001 Push-Button Switch Actuator and 620303002 switch block



KIT ICE CHUTE DOUBLE GASKET





Item No.	Part No.	Name
1	620059717	Gasket Out Gate Outer (Red)
2	620059707	Gate Restrictor
2	620059705	*Deflector Ice Gate
5	620059706	*Deflector Ice Gate RH ED300
4	620059718	Gasket Ice Gate Inner (Black)

NOTE: * Used on soft Ice models only.

CAUTION: Tighten #10-32 Nuts to 3.0 IN* LBS of Torque. Red gasket will deform slightly under load, but should not squeeze out of seal path.

6

5

12

13

2

10

0)

Figure 3.

11

GATE SOLENOID ASSEMBLY

Item No.	Part No.	Name	
1	28173	Arm, Gate Lift	_
2	50754	Bearing, Gate Arm	
2	32957	Solenoid, 120V	_
3	33397	Solenoid, 220-240V	
4	28172	Plate, Solenoid Mounting	
5	50752	Isolator	
6	70015	Hex Nut, No. 10-32	3
7	51689	Locktite	
8	70162	Screw, No. 8-32 By 1/4-In. Long	
9	50705	Tie Cable	
10	70165	Screw, No. 8-32 By 5/8-In. Long	
11	71007	Spring, Solenoid Arm	
12	51348	Spacer	a de de
13	70067	Lockwasher, No. 10	15
14	70057	Lockwasher, No. 10	8 / 7 /
15	70052	Flatwasher, No. 8	′ 1

Z-Style Cold Plate Drain

Item No.	Part No.	Name
1	70750	Hose Clamp
2	53170	Drain Tube
3	51280	Elbow
4	53293	Coupler
5	50278	Drain Tube
6	51295	Тее

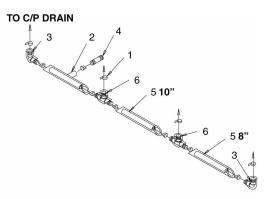
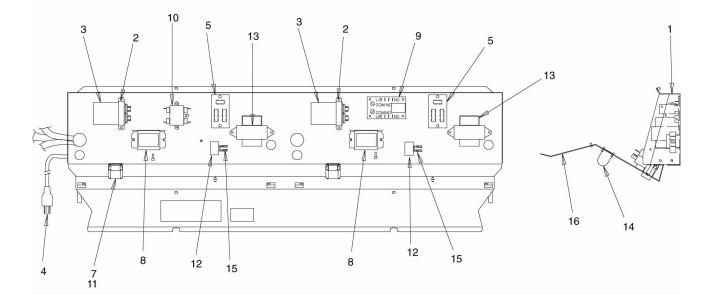


Figure 4.



ELECTRICAL BOX ASSEMBLY - FLUORESCENT LIGHTING



Item No	Part No.	Name
1	620023001	Box, Electrical
2	30514	Clamp, Capacitor, 120V
Ζ	620308102	Clamp, Capacitor, 220-240V
2	30774	Capacitor, 120V (Agitator Motor)
3	620308101	Capacitor, 220-240V (Agitator Motor)
4	30995	Power Cord, 120V
4	620302901	Power Cord, 220-240V
5	31107	Terminal Block
6		Item Not Used
7	31620	Starter 110V
/	620054076	Starter 230V
0	31621	Ballast, 120V
8	33662	Ballast, 220-240V

5.		
9	620314803	Timer, Agitation, 120V
	620314802	Timer, Agitation, 220-240V
10	620307301	Filter, Power Line, 220-240
11	620302201	Socket, Starter
12	32244	Terminal Strip, 220-240V
13	32682	Transformer, 120V
15	32829R	Transformer, 220-240V
14	620302101	Holder, Lamp
15	620304601	Varistor, 220-240V
16	620023101	Panel, Reflector



ELECTRICAL BOX ASSEMBLY - LED LIGHTING

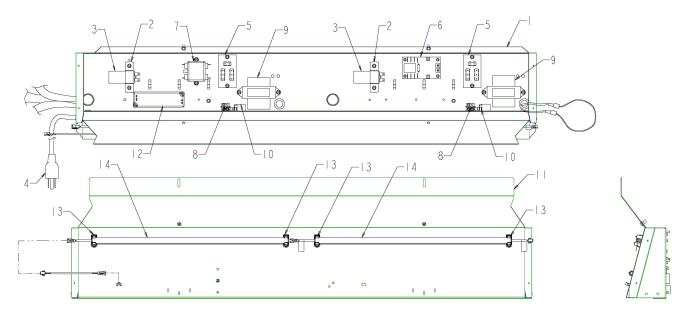


Figure 6.

Item No	Part No.	Name
1	620023001	BOX ELEC ED300
2	30514	CLAMP CAPACITOR 120 V
2	620308102	CLAMP CAPACITOR 220-240 V
3	30774	CAPACITOR 120V (AGITATOR MOTOR)
5	620308101	CAPACITOR 220-240 V (AGITATOR MOTOR)
	30995	POWER CORD, 120V
4	620302901	POWER CORD, 220-240 V
5	31107	TERMINAL BLOCK
6	620314803	TIMER, AGITATION, 120 V
	620314802	TIMER, AGITATION, 220 - 240 V

Item No	Part No.	Name
7	620307301	FILTER, POWER LINE, 220 - 240V
8	32244	TERMINAL STRIP, 220 -240 V
	32682	TRANSFORMER, 120 V
9	32829R	TRANSFORMER, 220 - 240 V
10	620304601	VARISTOR, 220 - 240 V
11	620200104	PANEL REFLECTOR ED300
12	620057649-018	PWR-SUPPLY 24VDC 20W LED ASSY
13	620064161	CLIP RETAINING LED LIGHT BAR
14	620064030-002	LIGHT TUBE 18" 8W 24VDC



COMPONENTS FOR FLAVOR UNITS

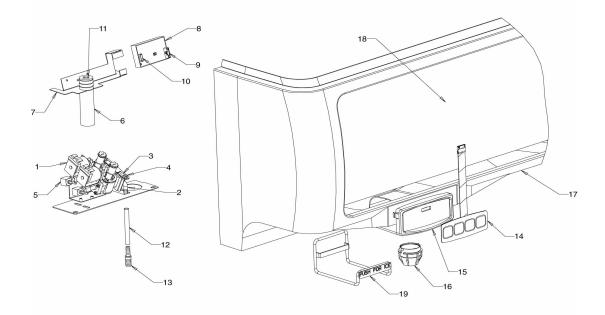


Figure	7.
--------	----

Item No.	Part No.	Name
1	2487	Flow control assembly
2	620709068	Fitting elbow barb
3	620046335	Retainer valve
4	319941000	Screw tr 08–32 hxws
5	620718932	Fitting 90 swivel 1/8 barb
6	620715821	Inner nozzle
7	620052029	Nozzle bracket 1xx
8	620314823	PC Board
*9	620313657	Jumper PCB to keypad 4 fl
	620313658	Jumper PCB to keypad 2 fl
*10	620316443	Harness solenoid 4 fl
	620316442	Harness solenoid 2 fl
*11	770000119	Tubing syrup 1/8 id
12	50299	Tubing bev 265 id x 465 od
13	77040700	Fitg splicer 1/4 x 3/8
14	620313239	Membrane switch 4 button
15	620516527	Housing – keypad/nozzle
16	1945	Outer nozzle
17	620519215	Merch FlavorBlast, ED300 blk
	620519218	Merch FlavorBlast, ED300 gry
18	620920068	Graphic FlavorBlast, ED300
19	620709313	Ice lever FlavorBlast, push bar

NOTE: * NOT SHOWN

WATER MANIFOLD ASSEMBLY

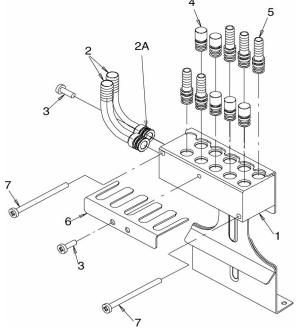


Figure 8.

Item No.	Part No.	Name
1	620407726	Manifold Flex
2	620709065	Fitg Elbow 1/2 X 3/8 Brb
2A	100057	O–ring
3	70204	Screw Sm #8 X 1/2
4	620519005	Plug 3/8 w/O–ring
5	620709066	Fitg Straight 3/8 X 1/4 Brb
6	620046316	Retainer Clip
7	620706632	Screw TRPH # 8–18 X 2 Waxed
*	620711913	Insulation Block, RH
*	620711914	Insulation Block, LH
*	620715408	Hook and Loop Fastener

NOTE: * NOT SHOWN

(Crnelius)

Marmon Foodservice Technologies, Inc www.marmonfoodservice.com www.cornelius.com