



# **APPLICATIONS**









Convenience & Gas

Restaurant

Lodging

Packaged Ice

# **NORDIC™** MODULAR CUBED ICE MACHINES

# CNM0322 SERIES

# **FEATURES**

### **Unique Dual Exhaust**

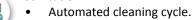
All air-cooled models allow for top or side hot-air discharge for increased installation flexibility.



## **Environmentally Responsible**

- Exceeds 2018 Department of Energy regulation.
- Up to 20% more efficient than previous Nordic models.





- Dishwasher safe, food zone components.
- Easy to clean, structural foam base is rust free.

### Components

- Easy-access, forward facing evaporators on all models.
- Less inventory required for service providers.
- Quicker response time.

SPECIFICATIONS		Daily IceProduction <sup>[1]</sup> per 24hrs		Quicker response time.					
Model Number	Condenser Type	70°F Air / 50°F Water	90°F Air / 70°F Water	Electrical (V/Hz/Ph)	Energy <sup>[#]</sup> Usage	Min Circuit	Fuse Size	Water Usage Potable <sup>[2]</sup>	Shipping Weight
CNIN 40222 A *O A	Δ:	313 lbs	244 lbs	115/60/1	C CO LAMIL	11.0	15.0	20	150 lbs
CNM0322A*0A	Air 1	142 kg	111 kg	113/00/1	6.69 kWH	Amps	amps	20 gal	68 kg
CNM0322A*5A	Air	290 lbs	220 lbs	220- 240/50/1 7.32	7.32 kWH		16.0	22 gal	150 lbs
		132 kg	100 kg				amps	amps 22 gai	68 kg

<sup>\*</sup> Replace \* with "F" for full cube and "H" for half cube

- Daily production assumes half cube models. [1]
- Water usage in gallons per 100 lbs of ice produced at 90°F Air / 70°F Water. [2]
- kWH Used per 100 lbs of ice produced at 90°F Air / 70°F Water. [#]

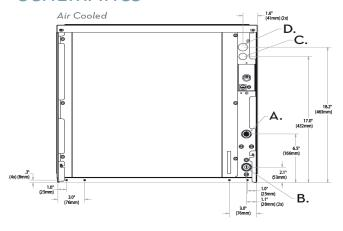
### **DISPENSER ADAPTER KITS**

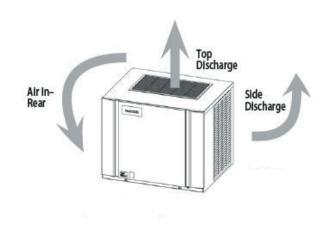
Dispenser Model	Adapter Kit	Adapter Kit Qty	Bin Thermostat	Bin Stat Qty
Flavor Fusion/ Overload	629096954	1	Included in Adapter Kit	N/A
Cold Fusion	629096828	1	Included in Adapter Kit	N/A
IDC 215 / 255	629096376	1	Included in Adapter Kit	N/A
IDC Pro	Not Required	1		N/A
ED 300	629096786TE	1	Included in Adapter Kit	N/A
ED200 / 250	629096785TE	1	Included in Adapter Kit	N/A
ED150	629096784TE	1	Included in Adapter Kit	N/A
ED175	629096782TE	1	Included in Adapter Kit	N/A

# **OTHER ACCESSORIES**

Bin Model	Adapter Kit		
B322AP	Not Required		
Hotel Dispenser	Adapter Kit		
CHD22P1	Not Required		

# **SCHEMATICS**





Note: Air-cooled units required 6" (152 mm) clearance for air intake and exhaust.

A. Ice maker potable water in	3/8" FPT.
B. Ice maker water out	3/4" FPT.
C. Hole for electrical connection	7/8"
D. Electrical connection junction box	7/8"

UNIT DIMENSIONS :						
W x D x H (in)	22.25 x 24.25 x 21.25					
W x D x H (mm)	565 x 616 x 540					

# **OPERATING REQUIREMENTS**

	MAINI	MAX		
	MIN	60 Hz	50 Hz	
A	50°F	100°F	110°F	
Ambient Air Temperature	10°C	38°C	43°C	
Water Temperature	40°F	100°F	110°F	
water remperature	4°C	38°C	43°C	
Water Pressure	20 psig	80 psig	80 psig	
vater Fressule	1.4 bar	5.5 bar	5.5 bar	

# CROSS REFERENCE TO PRIOR MODELS

Legacy Nordic Model	Equivalent Nordic Elite Model
CCM0322AF1	CNM0322AF0A
CCM0322AH1	CNM0322AH0A
CCM0322AF5	CNM0322AF5A
CCM0322AH5	CNM0322AH5A

# WARRANTY

- 3 years parts & limited labor
- 5 years compressor & evaporator parts

CATG0618-0718

See website for warranty details

# **ADDITIONAL SPECS**

Full Cube (W x D x H)	Half Cube (W x D x H)
.88 x .88 x .88 in	.38 x .88 x .88 in
2.2 x 2.2 x 2.2 cm	1.0 x 2.2 x 2.2 cm

Power cord wires	3 including ground					
Refrigerant	R404a					
Listings	c UL us	NSF	< €	(UL		
Listings	agion°		BPA Free			



© 2018 CORNELIUS

IN THE U.S.A. Ph: 800.238.3600 Fax: 800.258.0255 OUTSIDE THE U.S.A Ph: 763.488.8200 Email: webmaster@cornelius.com

101 Broadway Street West Osseo, MN 55369 www.cornelius.com